

CIL Plant

- Announced construction of a carbon-in-leach ("CIL") plant, with a daily processing capacity of estimated 500 tonnes of ore, at the Sokor mine on 15th May 2017
- Construction completed in 6 months and within the budget of RM25 million entirely funded by internal resources





CIL Plant

Trial operation began on the morning of 6 November 2017












CIL Plant









Financial Highlights

Income statement	3Q 2017	3Q 2016	Change	9M 2017	9M 2016	Change
Revenue (US\$' million)	4.71	8.45 👢	-44.3%	14.29	29.48	-51.5%
Results from operating activities (US\$' million)	(0.02)	2.24	n.m.	0.26	13.62	-98.1%
Net profit (US\$' million)	1.08	2.25 👢	-52.0%	1.67	13.71	-87.8%
Net profit (excluding FX Impact) (US\$' million)	0.78	2.73	-71.4%	0.50	12.87	-96.1%
Net profit margin	22.9%	26.6% 🖡	-3.7%	11.7%	46.5%	-34.8%
Net profit margin (excluding FX Impact)	16.6%	32.3%	-15.7%	0.03	0.44	- 40.2%
Earnings per share (US cents)	0.24	0.43 👢	-44.2%	0.37	2.71	-86.3%
Earnings per share (SG cents)	0.33	0.59	-44.1%	0.52	3.72	-86.0%

Net asset value of US\$38.94 million

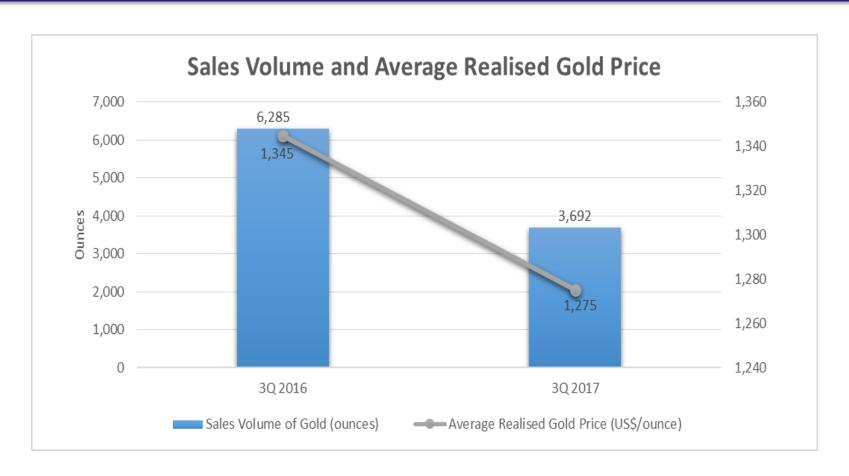
Current ratio of 3.28

Debt/Equity ratio of 0.02

Net cash position of US\$19.35 million



Revenue

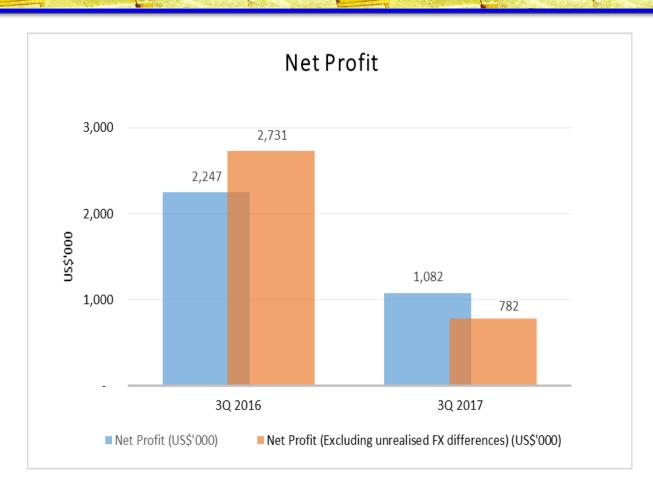


Revenue fell 44%:

- ♣ Sales volume of fine gold, from 6,285 ounces to 3,692 ounces
- ♣ Average realised gold price, from US\$1,345/ounce to US\$1,275/ounce



Net Profit



3Q 2017
Net Cash
outflow:
US\$1.90
million

3Q 2016 Net Cash inflow: US\$1.73 million

Net profit fell 51.8% to US\$1.08 million mainly due to lower sales volume of fine gold and decrease in average realised gold price.



Analysis Of All-In Costs And Margin

	3Q 2017	3Q 2016	Changes	
	US\$ / gold o	%		
Mining related costs	615	399	54%	
Royalty and tribute expenses	171	96	78%	
Adjusted operating costs	786	495	59%	
General and administrative costs	145	95	53%	
Capital expenditure	11	6	83%	
All-in sustaining costs	942	596	58%	
Capital exploration (non-sustaining)	26	9	189%	
Capital expenditure (non-sustaining)	578	28	n.m.	
Partial payment for 21-year mining lease				
extension	-	95	n.m.	
All-in costs (A)	1,546	728	112%	
Average realized gold price (B)	1,275	1,345	-5%	
All-in Margin (C= B - A)	(271)	617	-144%	
All-in Margin (%) (C / B)	-21%	46%	n.m.	

All-in sustaining costs include adjusted operating costs and sustaining capital expenditure, corporate general and administrative expenses, exploration expense, reflecting the full cost of gold production from current operations.



Summary Of All-In Costs And Margin

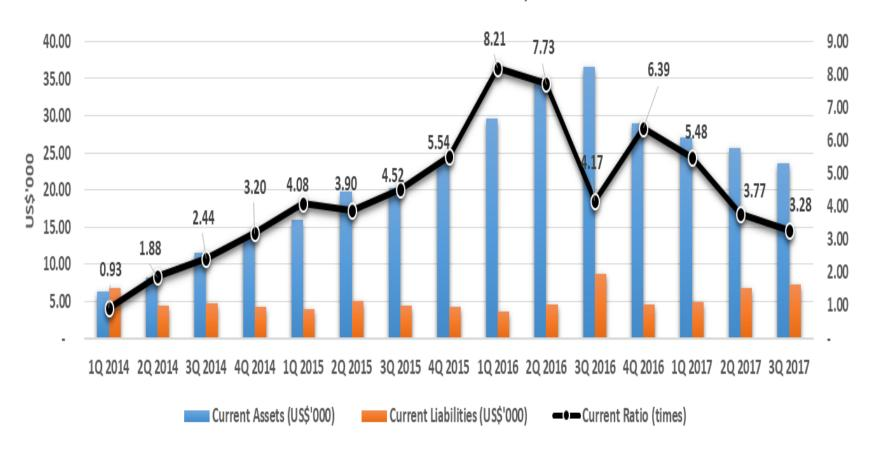


All-in costs of production increased to US\$1,546/ounce in 3Q2017 from US\$728/ounce in 3Q2016, mainly due to lower sales volume of fine gold and construction of the CIL plant.



Balance Sheet Highlights

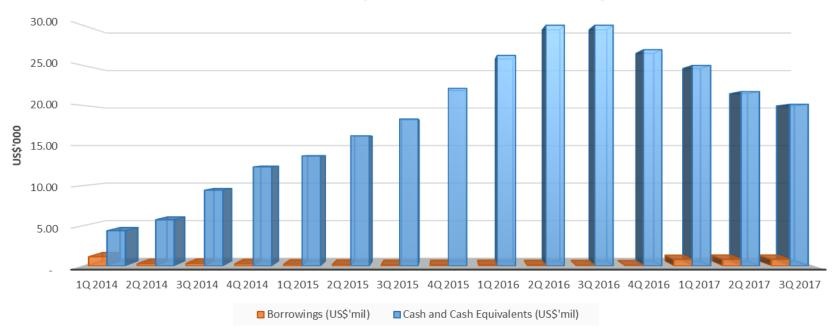
Current Assets versus Current Liabilities, Currrent Ratio





Cash Position

Cash and Cash Equivalents versus Borrowings



- In 3Q2017, net cash generated in operations was US\$0.53 million compared to US\$3.50 million in 3Q2016, mainly due to lower operating profit before working capital changes.
- Cash and cash equivalents of US\$20.15 million at end-3Q2017, down by US\$13.34 million compared to US\$33.49 million as at end-3Q2016.





2017 Milestones

Date	Milestone
20 January	Completed due diligence for subscription of 51% of the shares in the enlarged share capital of Pulai Mining Sdn. Bhd.
20 January	Entered into an assignment agreement with Kelantan State Economic Development Corporation ("KSEDC") where KSEDC has agreed to assign a mining lease for a period of 21 years till December 2034 for an area covering 956.5 hectares in the Sokor district
24 February	Completion of the subscription of new shares representing 51% of the shares in the enlarged share capital of Pulai Mining Sdn. Bhd.



2017 Milestones

Date	Milestone
18 March	Entered into share sale agreement for the proposed acquisition of the entire issued share capital of Kelgold Mining Sdn. Bhd.
4 April	Gold resources amounted to 13.25 million tonnes at 1.5g/t gold as at 31 December 2016. This translates into 623,000 ounces of contained gold, up 0.8% compared to 31 December 2015
16 May	Completion of the acquisition of entire issued share capital of Kelgold Mining Sdn. Bhd.
20 September	CNMC Goldmine Recognised For Excellence In Shareholder Engagement At 2017 SIAS Investors' Choice Awards
6 November	Completion Of Construction And Commissioning Of Carbon-In-Leach Plant





Outlook

Continue Production Expansion:

 Increase leaching capacity and enhance gold recovery process with the aim of increasing gold production

Minimise Cost:

- Further streamline production process to reduce wastage of raw material
- Leverage economies of scale from increased production capacity to lower material costs from key suppliers

Accelerate Exploration:

 Increase gold resources and reserves (as well as silver, lead and zinc resources and reserves) at Sokor, Pulai, and KelGold

Expand Portfolio:

 Explore opportunities to acquire and develop other mines in Malaysia, other parts of Southeast Asia and Australasia



Competitive Strengths

Profitable gold producer

Organic Growth
Potential

Strong operating cash flow

Corporate transparency

Exploring portfolio expansion



Asset Portfolio

Production Asset: Sokor Gold Project (10km²)

Brownfield Asset:
Pulai Mining
(38.4km²)

Greenfield Asset: KelGold Mining (15.5km²)





Exploration Progress

Sokor Project

3Q2017

- Focus of exploration in Sokor was on expanding resources of Rixen and Ketubong deposits. The department reevaluated previous workings and discovered the southern part of Rixen deposit to be still expandable, as the orebody is dipping deep into east. Seven drillholes were conducted to track the expansion of Rixen deposit and two drillholes at Ketubong deposit
- 10 drillholes were completed with a total footage of 2,072.09m

4Q2017

- Diamond drilling in Rixen deposit to expand the eastern boundary of orebody
- Further study on the lead-zinc orebody at Sg. Amang area before carrying out diamond drilling



Exploration Progress

Pulai Project

3Q 2017

- Nine drillholes were completed at the northern anomaly of iron ore prospect, based on previous workings and magnetic survey results. Some magnetite anomalies and outcrops are visible on the southern part.
- A single drillhole was conducted at Peninsula area to verify the assumption on orebody dimension. Three drillholes were conducted in this area with gold mineralized segments observed. More geological works need to be carried out to fully understand the mineralization style in this area.

4Q 2017

Exploration and drilling activities in Pulai concession are temporarily on hold in 4Q
 2017 while awaiting results of samples analysis from Australia



Exploration Progress

Kelgold Project

3Q 2017

- Geochemistry soil sampling was completed in 3Q 2017. They covered an area of 1550ha in Jeli area. A total of 3201 samples were collected over a 60.4km distance. Gold anomaly zones were identified through this soil sampling program.
- Based on the soil sampling results, the geology department carried out trenching activities to verify gold anomalies. 16 trenches were completed at the eastern, northern and middle parts covering an area of 1550ha with total length of 1427m.

4Q 2017

- Trenching activity will be carried out at the northern anomaly zone
- Reconnaissance survey will be conducted at southern anomaly zone before proceeding with trenching






Stock Data & Dividend

(SGX: 5TP) (Reuters: CNMC.SI) (Bloomberg: CNMC:SP)	8 November 2017
Price per share	S\$0.285
Market capitalisation	S\$115.97 Million
Share issued	406.91 Million
P/E ratio (Note 1)	Not applicable
Dividend Yield (YTD) (Note 2)	-

Note1: Market price per share @ 8 November 2017 / Trailing loss per share (S\$) as of 30 September 2017.

Note2: The Company aspires to pay dividends of **up to** 30% of its net profits for each financial year based on the recommendations of the Board. Please refer the Company's FY2016 annual report for more details.





About CNMC

- Involved in exploration and mining of gold, and processing of mined ore into gold dores
- Commenced operations in 2007; first Catalist-listed gold producer on SGX-ST (listed in October 2011)
- Current flagship project Sokor Gold Field in Kelantan, Malaysia
- CNMC founded by Prof Lin Xiang Xiong, Chief Advisor for China International Trade to Kelantan State Government

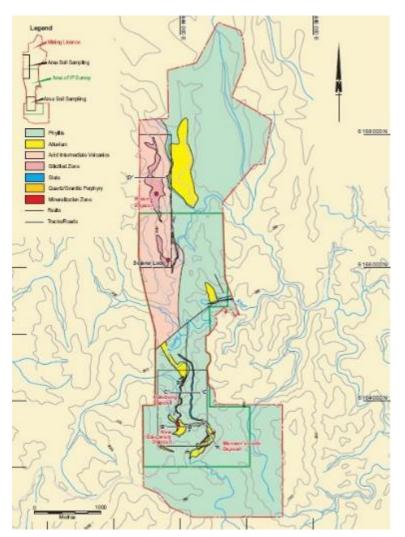






Sokor Gold Field Project

- Spanning an area of 10km², Sokor has 623,000 ounces of JORC-compliant gold resources (including ore reserves) as at 31 December 2016
- Achieved first gold pour on 21 July 2010
- Produced more than three metric tonnes of fine gold bullion since production commenced
- Five identified areas: Manson's Lode, New Discovery, New Found, Sg. Ketubong, Rixen
- Mining licences obtained with full support from Kelantan State Government





Production Facilities

- Three leaching yards with estimated leaching capacity of one million tonnes of ore per annum
- Gold de-absorption plant comprising gold de-absorption, active carbon regeneration and smelting systems to support leaching capacity of one million tonnes of ore per annum







Production Facilities

- Ore agglomeration facility
- Upgraded existing vat leaching facility to estimated leaching capacity of 200,000 tonnes of ore per annum









Production Facilities

- Brand-new CIL facility under trial operation
- This new facility is capable of processing an estimate of 500 tonnes of ore per day once fully operational

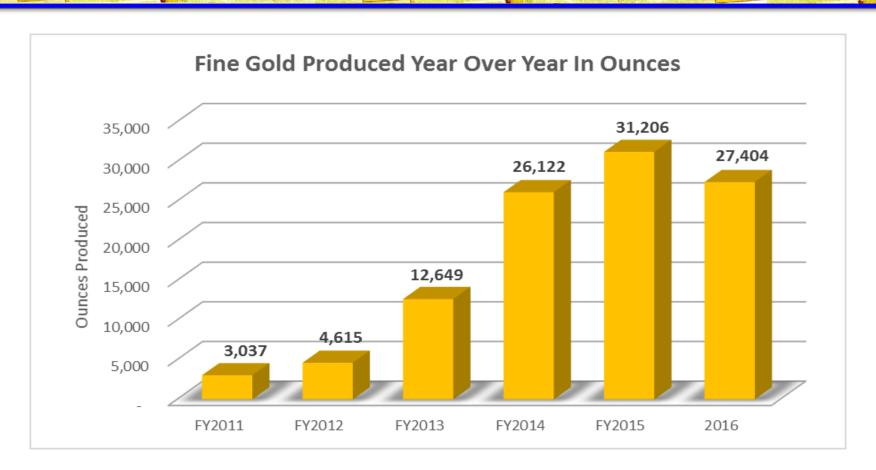








Fine-Gold Production



- Commenced gold production in July 2010 and has since successfully produced more than 100,000 ounces (3 metric tonnes) of fine gold
- Fine gold production decreased 12.2% to 27,403.98 ounces in FY2016 from 31,205.85 ounces in FY2015



JORC-Compliant Gold Resources

Category	Mineral type	Gross attributable to licence			Gross attributable to CNMC			
		Tonnes (millions)	Grade (Au g/t, Ag g/t, Pb%, Zn%)	Contained metal (Au koz, Ag koz, Pb t, Zn t)	IODDAS	Grade (Au g/t, Ag g/t, Pb%, Zn%)	Contained metal (Au koz, Ag koz, Pb t, Zn t)	Change from previous update (%)
Measured	Gold	0.56	3.1	56	0.46	3.1	45	0%
Indicated	Gold	6.11	1.4	275	4.95	1.4	222	-8%
Inferred	Gold	6.57	1.4	292	5.32	1.4	237	+10%
Total	Gold	13.25	1.5	623	10.73	1.5	505	+1%
Measured	Silver	0.33	63	673	0.27	63	545	0%
Indicated	Silver	0.17	73	398	0.14	73	322	0%
Inferred	Silver	0.81	34	892	0.66	34	723	+38%
Total	Silver	1.31	47	1,964	1.06	47	1,590	+14%
Measured	Lead	0.33	1.7	5,631	0.27	1.7	4,561	0%
Indicated	Lead	0.17	1.7	2,925	0.14	1.7	2,369	0%
Inferred	Lead	0.81	1.7	14,122	0.66	1.7	11,439	+15%
Total	Lead	1.31	1.7	22,678	1.06	1.7	18,370	+9%
Measured	Zinc	0.33	1.7	5,534	0.27	1.7	4,483	0%
Indicated	Zinc	0.17	1.9	3,286	0.14	1.9	2,662	0%
Inferred	Zinc	0.81	1.6	12,628	0.66	1.6	10,229	+17%
Total	Zinc	1.31	1.6	21,448	1.06	1.6	17,373	+9%

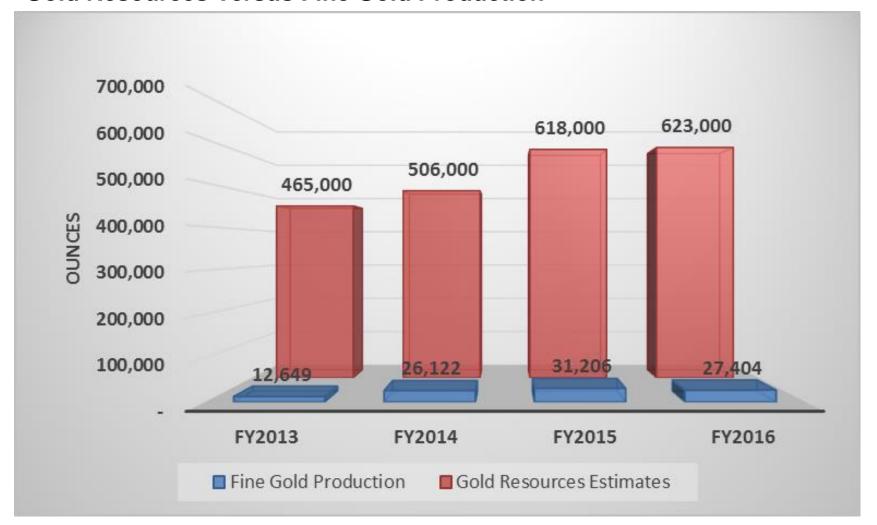
Table extracted from Sokor Project – updated Mineral Resources and Ore Reserves Estimate as at 31 December 2016.

As at 31 December 2016, Total Measured, Indicated and Inferred gold Mineral Resources for the Sokor Gold Project (above a 0.3 g/t gold cut-off grade at Rixen, a 0.4 g/t gold cut-off grade at New Discovery and New Found and a 0.5 g/t gold cut-off grade at Manson's Lode and Ketubong) were 13.25 million tonnes at 1.5g/t gold with contained gold of 623,000 ounces (2015: 13.83 million tonne at 1.39 g/t gold with contained gold of 618,000 ounces).



Resources and Production

Gold Resources Versus Fine Gold Production





Strategic Acquisitions

- On 24 February 2017, CNMC completed the subscription of a 51% stake in Pulai Mining Sdn Bhd ("Pulai") for a total consideration of RM13.8 million, which was funded through internal resources
- On 16 May 2017, CNMC completed the acquisition of a 100% stake in Kelgold Mining Sdn Bhd ("KelGold") for a total consideration of RM2.5 million, which was funded through internal resources
- Both acquisitions are expected to yield substantial synergies

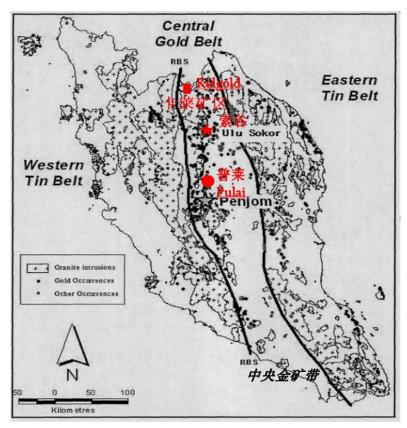






Location

- Both Pulai's and KelGold's concession areas are located within State of Kelantan, Malaysia
- Central Gold Belt of Malaysia lies on the eastern side of the Raub-Bentong suture, a regional scale structure that extends northwards through Thailand and Laos into China



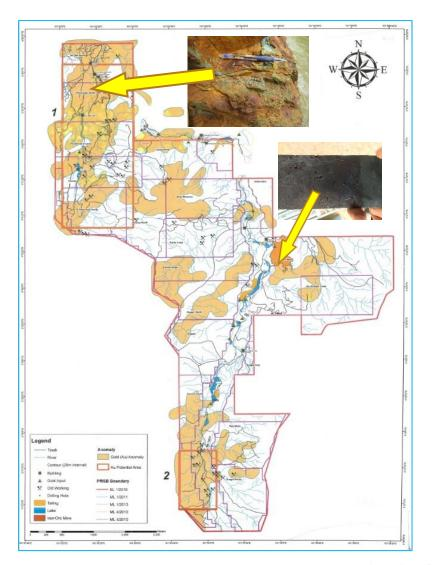




About Pulai

- Pulai Mining is a brownfield project with 11 licenses spanning about 3,841.3ha (38.4km²) to explore and mine for gold, iron ore and feldspar
- Gold mineralization and iron ore discovered within the concession
- Feldspar mine with area of 0.15km² located approximately 5km South of Gua Musang town







About KelGold

- KelGold is a greenfield project with an exploration license spanning about 1,550ha (15.5km²) to explore and mine for gold, iron ore and other minerals
- 1/10,000 geochemistry soil sampling completed
- Anomalies identified by trenching
- Diamond drilling in progress







Disclaimer

The materials used herein and this presentation (collectively, the "Presentation") have been prepared by CNMC Goldmine Holdings Limited ("CNMC") solely for use at the presentation to be made to qualified investors and investment professionals. By viewing the Presentation, or by reading the materials used at the Presentation, you agree to be bound by the following limitations:

- The Presentation is strictly confidential and may not be copied, published, distributed or transmitted or disclosed by recipients to third parties.
- The Presentation does not constitute or form part of any offer or invitation to sell or issue, or any solicitation of any offer to purchase or subscribe for, any securities or an inducement to enter into any investment activity, nor shall any part or all of the Presentation form the basis of, or be relied on in connection with, any contract or investment decision in relation to any securities.
- The Presentation contains forward-looking statements based on the currently held beliefs and assumptions of the management of the Company, which are expressed in good faith and, in our opinion, reasonable. Forward-looking statements involve known and unknown risks, uncertainties and other factors, which may cause the actual results, financial condition, performance, or achievements of the Company or industry results, to differ materially from the results, financial condition, performance or achievements expressed or implied by such forward-looking statements. Given these risks, uncertainties and other factors, viewers of the Presentation are cautioned not to place undue reliance on these forward-looking statements.
- The Presentation is only directed at qualified investors and investment professionals and other persons should not rely on or act upon the Presentation or any of its contents.
- The Presentation does not constitute a recommendation regarding the securities of the Company. By attending this presentation you acknowledge that you will be solely responsible for your own assessment of the market and the market position of the Company and that you will conduct your own analysis and be solely responsible for forming your own view of the potential future performance of the business of the Company.
- The Presentation reflects the affairs of the Company as at the date it is presented to the investors. Any further discussions of the Company or any of their respective affiliates with any of the recipients shall not, under any circumstances, create any implication that there has been no change in the affairs of the Company since such date.



